BONANZA WEALTH MANAGEMENT RESEARCH



4th February 2020 COLGATE-PALMOLIVE(INDIA) LTD- BUY

CMP : 1363 Target Price : 1703 Upside : 25%+ Stop Loss : 1261 (closing basis)

About the Company:

Colgate-Palmolive is Rs1,300 cr company started in year 1937. In Rs2,400 cr domestic market it enjoys 50% of market share. It spread across 4.5 million retails outlets out of which 1.5 million are direct outlets. The Company is having four wholly owned subsidiaries namely Colgate-Palmolive (Nepal), Multimint Leasing & Finance and Jigs Investments and Passion Trading & Investment Company. Colgate-Palmolive (India) Ltd is the fastest growing and one of the oldest company catering to the personal care products. The product range of the company offers product like toothpastes, toothbrush, tooth powder & tooth whitening products, Personal care -In this segment it offer products skin care, hair care ,body wash ,& shaving creams, Household care-Under this segment it has launched brand AXIOM-a dish washing paste. The company has launched a new line of products for the Dentists - under which it provides products like Gingivitis Treatment, Colgate Sensitive treatment, Tooth Whitening, Fluoride Therapy, Mouth Ulcer Treatment & Specialty Cleaning.

Investment Thesis

New products additions in natural segment restricted market share erosion

CLGT's plans to expand its naturals portfolio by introducing variants and extending its reach (particularly, Cibaca Vedshakti in the North(Oct.2017), it continues to do well and continues to grow, Colgate Swarna Vedshakti launched in market Oct.2017) to other parts of the country will reflect over the next two years. Beginning with the four Southern states of India, the new toothpaste will be launched nationally in a phased manner. Hence, we believe that CLGT's recovery in volume growth would be gradual. Comprehensive marketing campaign will connect Colgate Swarna Vedshakti with consumers, at multiple touch points. Colgate Swarna Vedshakti will be available across various retail formats in a 100gm package priced at MRP Rs.55/- and in a 200gm package priced at MRP Rs. 99/- (incl. of all taxes). Company has launched Swarna Ved shakti in multiple pack sizes at different price point nationally in Q2FY19. The new Charcoal variant is also showing early traction in the markets where it has been launched. Naturals market growth has moderated but still grew much faster (>4%) than the category.

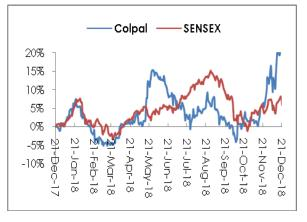
Healthy margins to sustain despite likely step up in A&P spends

Driven by sensible pricing (3-5% price hike undertaken in month of July across large SKUs) and significant cost optimization initiatives. Margins have surprised positively in the recent quarters and we expect current level of margins to sustain. Expect advertising and promotion spends to increase significantly in the coming quarters to support the scale up of Vedshakti brand and strengthen the positioning of Colgate dental care and MaxFresh brands. Over time we expect the company to re-focus on the premiumization strategy as Naturals segment participation stabilizes. Aggressively looking expansion on direct reach as need of the indirect retailers and avoiding dependence on wholesale.Colgate intends to increase its direct reach (currently at 1.5mn outlets) by 20-25% over the next 1 year. This would help lower the dependence on the wholesale channel (we note CLGT has significantly higher wholesale contribution at 40%+ vs peers at 30-35%) which has been significantly disrupted post the GST implementation. We believe this initiative could provide the much needed drive to introduce a wider range of its portfolio across more outlets with a more taraeted sales effort.

Stock Details				
Market Cap (RsCr)	35,490			
BSE Code	500830			
NSE Code	COLPAL			
Sector/Index	PP/S&P BSE 100			
Year End	March			
52 w.High/Low	1495/1223			
Shares in Issue (cr)	27.2			
BSE Sensex	40,789			
NSE Nifty	10,730			

Shareholding Pattern					
Indian Promoters	72.54%				
DIIs	8.20%				
FIIs	5.64%				
Others	13.62%				

Key Ratios				
Div Yield	1.84%			
TTM PE	48.01x			
ROE	12.0%			
TTM EPS (INR)	27.40			



Building on its strong innovation pipeline

Remains committed to innovation for growth, providing solutions to the consumer's evolving needs. Colgate has a strong innovative pipeline for 2019 with innovation in both- toothpaste and toothbrush portfolio. It has introduced new variants like colgate Swarna vedshakti nad cibaca ved shakti this both premium toothpaste in the natural category was launched in select market region, colgate maxfresh with cooling crystal- new xtra fresh, Colgate Cibaca Vedshakti, Colgate Sensitive Clove, Plax spicy fresh mouthwash, Colgate Kids Toothpaste, Palmolive in mens personal care, In toothbrush Colgate Neo.

Financials

During the past 5 years, revenue of colgate-palmolive grew at a CAGR of 11% while PAT grew at a CAGR of 13% in the same period.

Particulars	FY17	FY18	FY19	FY20E	FY21E
Net Revenue	3981.8	4188.0	4462.4	4859.6	5321.2
EBITDA	943.5	1112.4	1236.1	1341.2	1489.9
EBITDA Margin	23.7%	26.6%	27.7%	27.6%	28.0%
Net Profit	577.4	673.4	747.9	874.8	1001.6
Growth	-0.6%	16.6%	12.7%	12.0%	12.2%
Net Profit Margin	14.5%	16.1%	16.8%	18.0%	18.8%
EPS	21.2	24.8	27.9	31.2	35.1
ROE	50.1%	48.1%	50.3%	62.7%	63.9%
P/E	47.76	50.85	42.22	35.82	33.44

Key Business Highlights

Company continues to maintain its leadership position in both the Toothpaste and Toothbrush categories, with volume market shares at 53.4% and 44.8% respectively during the F.Y. 2017-18.

Toothpaste Segment (79.84% of sales)

Colgate has lost market share in toothpaste category by 510 bps from its peak period in FY16, but was flat QoQ basis due to aggressive competition from Dabur & Patanjali in the ayurvedic space (80% market share combined in natural segment). Though Colgate has introduced mass segment Cibaca Vedshakti (CV) and premium brand Colgate Swarna Vedshakti (CSV) in naturals' space to combat the recent shift towards ayurvedic & herbal push in toothpaste as they are looking to expand market share in natural segment. Toothpast industry is growing at pace of 5 to 6% volume growth.Rural is growing at slower than urban as compared to historical data expect pickup in rural consumption, volume growth can accelerate to 6-7% for the category yet to see a complete restore and believe market share recovery will be gradual.Due to stiff competition colgate to continue to spend in large quantities on marketing (13% of sales).In Q2FY19 market share decline for colgate in toothpaste have come from its premium segment(colgate sensitive and colgate total) premium segment revenue contribution is at 4% vs 8% earlier.Colgate has introduced mass segment Cibaca Vedshakti (CV) and premium brand Colgate Swarna Vedshakti (CSV) in naturals' space to fight the recent shift towards ayurvedic & herbal push in toothpaste, it has still not been able to curb market share decline. However, we believe with the company planning to expand products in the naturals' portfolio at every price point, innovation of value added products in other categories and widen its distribution reach across new geographies, Colgate should be able to regain some of its lost market share and maintain its dominant position.

Toothbrush Segment (15.32% of sales)

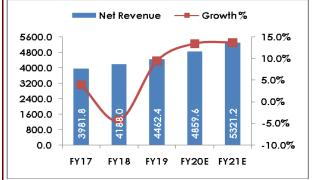
In Q2FY19 toothbrush market share declined by 130 bps YoY to 44.2%(40bps decline in QoQ basis) on account of increased promotional activity by competitors.Toothbrush volume market growth has been steady at 10% while price growth has declined to 2% in last 3 quarters vs 8 to 9% average during FY16-FY17.Higher competition intensity from P&G and unorganized players in toothbrush led to 130bps decline in volume market share to 44.2%.

Risk & Concern

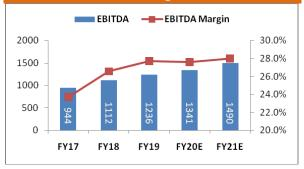
Loss of market share Lower volume growth Considering high competitive intensity.

Graphs & Charts

Net Sales Trend



EBITDA & EBITDA Margin Trend



Colgate toothbrush market share trends



Colgate toothpaste market share trends



View and Valuation

CLGT delivered a 2.3% YoY growth in volume in 3QFY20 on a base of 7% growth in 3QFY19(4% in 2QFY20). Focus on towards expanding natural portfolio is concentrating well with the company and looking to expand market share in natural segment. Going forward, we expect better volume growth for Colpal considering revival in rural demand (45% of sales), better traction from naturals portfolio and increased direct reach (looking to expand its direct coverage by 25% in FY19). Pricing action and better product mix will ensure stable margin. Management's decision to invest heavily in advertisement & promotions to drive volume-led sales growth in a subdued environment. While this should lead to sharper market share improvement eventually, margins will remain under pressure in the near term. Our estimates for FY20e and FY21e is largely unchanged, we maintain buy rating with the target price of Rs 1701 (33.44xFY21e's eps).

Disclosure:

Bonanza Portfolio Ltd here by declares that views expressed in this report accurately reflect view point with subject to companies/securities. Bonanza Portfolio Ltd is responsible for the preparation of this research report and has taken reasonable care to achieve and maintain independence and objectivity in making any recommendations. Bonanza Portfolio Ltd or its associates or Analyst or his relatives may or may not hold beneficial ownership of 1% or more in the subject company at the end of the month immediately preceding the date of publication of this research report.

Bonanza Portfolio Ltd operates under the regulation of SEBI Regn No.INM000012306

Disclaimer:

This research report has been published by Bonanza portfolio Ltd and is meant solely for use by the recipient and is not for circulation. This document is for information purposes only and information / opinions / views are not meant to serve as a professional investment auide for the readers. Reasonable care has been taken to ensure that information given at the time believed to be fair and correct and opinions based thereupon are reasonable, due to the nature of research it cannot be warranted or represented that it is accurate or complete and it should not be relied upon as such. If this report is inadvertently send or has reached to any individual, same may be ignored and brought to the attention of the sender. Preparation of this research report does not constitute a personal recommendation or take into account the particular investment objectives, financial situations, or needs of individual clients. Past performance is not a guide for future performance. This Report has been prepared on the basis of publicly available information, internally developed data and other sources believed by Bonanza portfolio Ltd to be reliable. This report should not be taken as the only base for any market transaction; however this data is representation of one of the support document among other market risk criterion. The market participant can have an idea of risk involved to use this information as the only source for any market related activity. The distribution of this report in definite jurisdictions may be restricted by law, and persons in whose custody this report comes, should observe, any such restrictions. The revelation of interest statements integrated in this analysis are provided exclusively to improve & enhance the transparency and should not be treated as endorsement of the views expressed in the analysis. The price and value of the investments referred to in this report and the income from them may go down as well as up. Bonanza portfolio Ltd or its directors, employees, affiliates or representatives do not assume any responsibility for, or warrant the accuracy, completeness, adequacy and reliability of such information / opinions / views. While due care has been taken to ensure that the disclosures and opinions given are fair and reasonable, none of the directors, employees, affiliates or representatives of Bonanza portfolio Ltd shall be liable. Research report may differ between Bonanza portfolio Ltd RAs and other companies on account of differences in, personal judgment and difference in time horizons for which recommendations are made. Research entity has not been engaged in market making activity for the subject company. Research analyst has not served as an officer, director or employee of the subject company. Research analyst have not received any compensation/benefits from the subject company or third party in connection with the research report

Bonanza Portfolio Ltd. Bonanza House, Plot No. M-2, Cama Industrial Estate. Walbhat Road, Goregaon (E), Mumbai – 400063 Web site: https://www.bonanzaonline.com

SEBI Regn. No.: INZ000212137 BSE CM: INB 011110237 | BSE F&O: INF 011110237 | MSEI: INE 260637836 | CDSL: a) 120 33500 | NSDL: a) IN 301477 | b) IN 301688 (Delhi) | PMS: INP 000000985 | AMFI: ARN -0186

