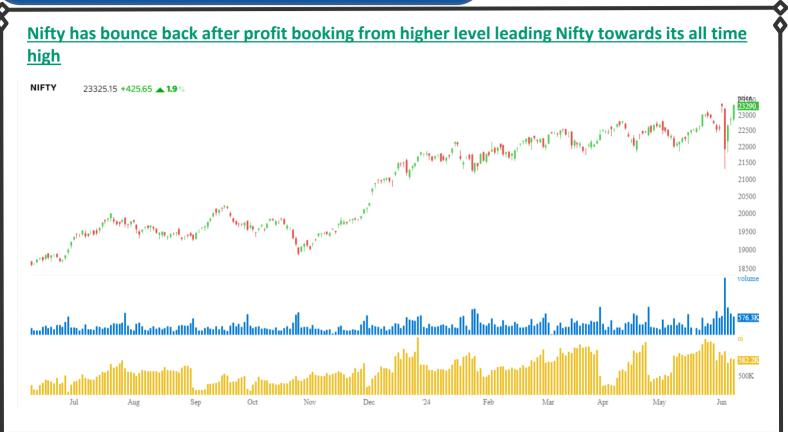
DERIVATIVE REPORT



make monev. not mistake

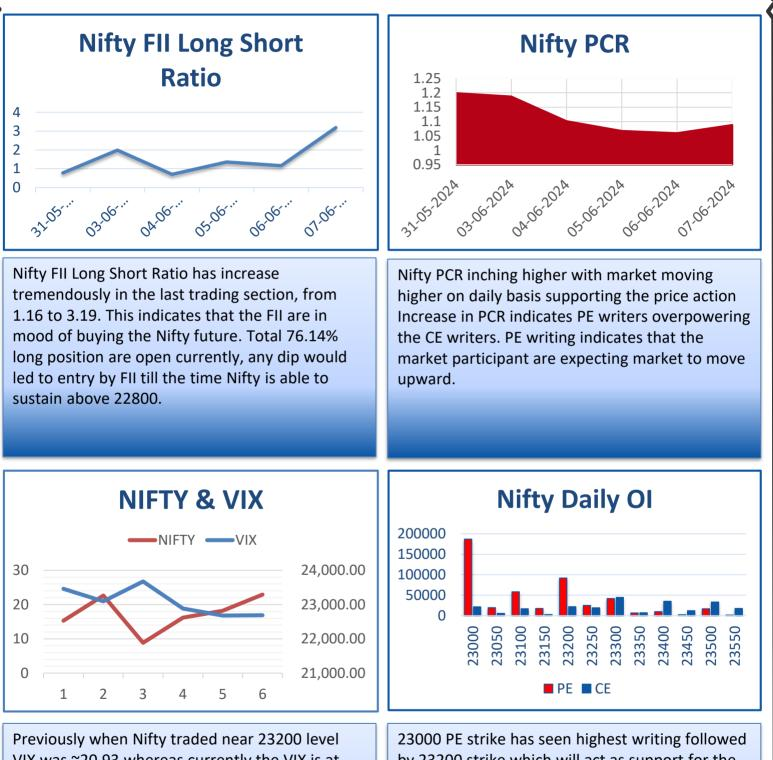




- The fall in OI and rise in price indicates Short Covering in the market.
- The Nifty FII LS ratio is standing at 3.19 compared to previous day 1.16 which indicates that the FII's are expecting market to trend upward.
- The PCR standing at 1.08 indicates PE writers are aggressive in the market.
- The increase in CE buying at 23200 and SC at 23350, whereas SB at 23000PE followed by 23200 indicates that the market participant are expecting market to move above 23350 levels.
- Till the time market is able to sustain above 23000 market is expected to move higher towards 23400-23500 levels. If 23000 is taken out would lead to a downward move towards 22800-22700 levels.

SUPPOF		RT	RES	SISTANCE		PRICE	ΟΙ	
NIFTY 50	22200/2		22000 224		100/22500	Near	23325.15	13112825
						Next	23444.6	1105975
	ADVANCE		DECLINE		AD RATIO	Far	23548.3	334950
NIFTY	48		2		24			
NIFTY F&O	166		20		8.3			





VIX was ~20.93 whereas currently the VIX is at ~16.88 which indicates the fear in the market has reduced as well as the volatility. The VIX is indicating a 1.06% (1.SD) upside/downside move.

23000 PE strike has seen highest writing followed by 23200 strike which will act as support for the Index whereas 23300 strike has seen highest CE writing which is followed by 23400 levels. The CE writers are not that aggressive comparatively to PE writers which also indicates that the market participants are expecting market to move higher.

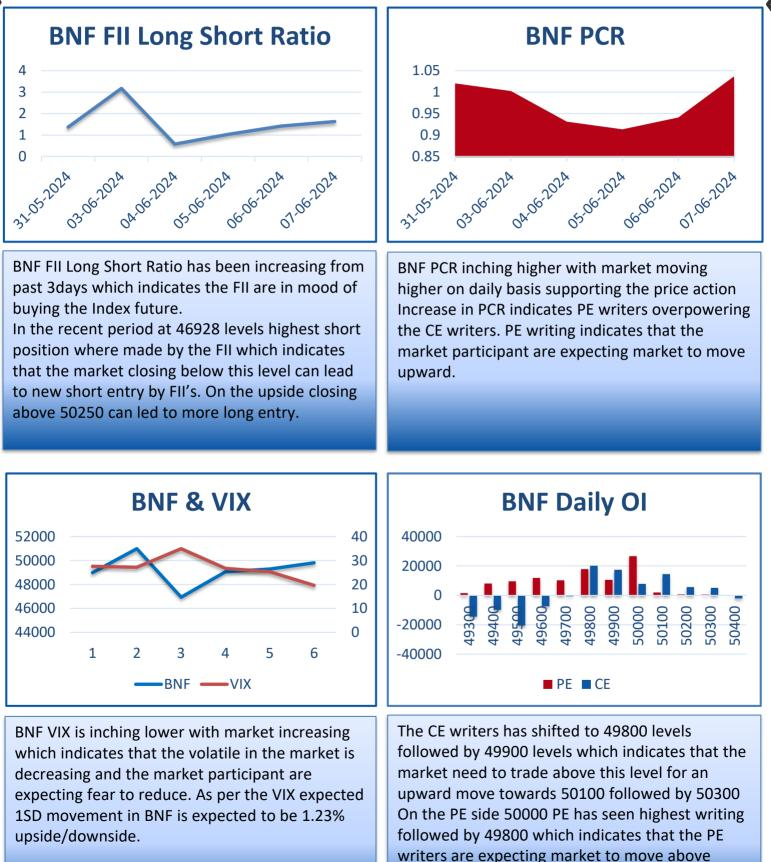




- The increase in OI and rise in price indicates Long Build-up in the market.
- The BNF FII LS ratio is standing at 1.63 compared to previous day 1.41 which indicates that the FII's are expecting market to trend upward.
- The PCR standing at 1.03 compared to previous 0.94 indicates PE writers are active in the market.
- The short covering in CE at 50000 and LB at 49900CE, whereas LL at 49500PE and SB at 49800 followed by 49700 indicates that the market participant are expecting market to move above 50000 levels.
- Till the time market is able to sustain above 49500 market is expected to move higher towards 50000-50350 levels. If 49500 is taken out would lead to a downward move towards 49200-48750 levels.

	SUPPORT	RESISTANCE		EXPIRY	PRICE
BNF	49700/49500	50000/50350	Near	49908.95	13112825
	ADVANCE	DECLINE	Next	50159.35	1105975
BNF	12	0	Far	50448.05	334950





writers are expecting market to move above 50000. A sharp move can be expected in BNF if any of the above mentions levels are taken out.



Participant wise Future Index OI Participant wise Future Stock OI Participant Long Short Ratio Short Participant Long Ratio 1.4 9.58 301205 Client 424213 Client 1969331 205414 1.07 0.059 102061 DII 109544 DII 2865828 170658 0.42 1.39 332773 FII FII 139931 1562694 2177792 2.41 1.97 63886 Pro 126237 Pro 223867 540022

Long Build-up

Short Build-up

Symbol	Price	Price (Chng %)	OI (Chng %)	Symbol	Price	Price (Chng %)	OI (Chng %)
BALARAMC HIN	402.35	3.58	26.29	METROPOLI S	2011.30	-1.40	9.60
LTF	166.65	5.74	16.48	TATACHEM	1041	-0.87	6.09
MPHASIS	2475.15	1.01	15.29	CONCOR	1056.85	-0.17	5.86
INDUSTOW ER	348.80	2.23	7.76	JINDALSTEEL	1031.65	-0.06	4.40
IDEA	16	5.96	7.42	PVRINOX	1343.70	-0.06	4.40

Short Covering

Long unwinding

Symbol	Price	Price (Chng %)	Ol (Chng %)	Symbol	Price	Price (Chng %)	OI (Chng%)
WIPRO	485.40	4.79	-8.69	PIIND	3647.15	-0.38	-11.01
BSOFT	680.05	4.48	-0.58	FEDERAL BANK	165.25	-0.12	-2.80
TECHM	1379.85	4.19	-0.06	SBI LIFE	1429.10	-1.16	-2.68
TATA STEEL	179.70	4.02	-1.19	CHOLAFIN	1339.10	-0.03	-1.72
МСХ	3645.20	4.00	-0.08	PAGEIND	38522.65	-0.38	-1.35



Sr. Technical Equity Research Analyst Mr. Kunal Kamble

Disclosure: Bonanza Portfolio Ltd here by declares that views expressed in this report accurately reflect view point withsubject to companies/securities. Bonanza Portfolio Ltd is responsible for the preparation of this research report and has taken reasonable care to achieve and maintain independence and objectivity in making any recommendations. Bonanza Portfolio Ltd or its associates or Analyst or his relatives may or may not hold beneficial ownership of 1% or more in the subject company at the end of the month immediately preceding the date of publication of this research report. Bonanza Portfolio Ltd operates under the regulation of SEBI RegnNo.INH100001666 Disclaimer: This research report has been published by Bonanza portfolio Ltd and is meant solely for use by the recipient and is not for circulation. This document is for information purposes only and information / opinions/ views are not meant to serve as a professional investment guide for the readers. Reasonable care has been taken to ensure that information given at the time believed to be fair and correct and opinions based thereupon are reasonable, due to the nature of research it cannot be warranted or represented that it is accurate or complete and it should not be relied upon as such. If this report is inadvertently send or has reached to any individual, same may be ignored and brought to the attention of the sender. Preparation of this research report does not constitute a personal recommendation or take into account the particular investment objectives, financials situations, and or needs of individual clients. Past performance is not a guide for future performance. This Report has been prepared on the basis of publicly available information, internally developed data and other sources believed by Bonanza Portfolio Ltd to be reliable. This report should not be taken as the only base for any market transaction; however, this data is representation of one of the support document among other market risk criterion. The market participant can have an idea of riskinvolved to use this information as the only source for any market related activity. The distribution of this report in definite jurisdictions may be restricted by law, and persons in whose custody this report comes, should observe, any such restrictions. The revelation of interest statements integrated in this analysis are provided exclusively to improve & enhance the transparency and should not be treated as endorsement of the views expressed in the analysis. The price and value of the investments referred to in this report and theincome from them may go down as well as up. Bonanza portfolio Ltd or its directors, employees, affiliates or representatives do not assume any responsibility for, or war rant the accuracy, completeness, adequacy and reliability of such information / opinions / views. While due care has been taken to ensure that the disclosures and opinions given are fair and reasonable. none of the directors, employees, affiliates or representatives of Bonanza Portfolio Ltd shall be liable. Research report may differ between Bonanza Portfolio Ltd RAs and other companies on account of differences in, personal judgment and difference in time horizons for which recommendations are made. Research entity has not been engaged in market making activity for the subject company. Research analyst has not served as an officer, director or employee of the subject company. Research analyst have not received any compensation/benefits from the Subject Company or third party in connection with the research report Bonanza Portfolio Ltd .Bonanza House, PlotNo.M-2, Cama Industrial Estate. Walbhat Road ,Goregaon(E),Mumbai-400063Website:https://www.bonanzaonline.com SEBIRegn.No.:INZ000212137 BSECM:INB011110237 BSEF&O:INF011110237 MSEI: INE260637836|CDSL:a)12033500|

NSDL:a)IN301477|b)IN301688(Delhi)|PMS:INP000000985|AMFI:ARN 0186 2018©BonanzaPortfolioLtd. Bonanza Portfolio Ltd.Bonanza Research Desk, Mumba