BONANZA WEALTH MANAGEMENT RESEARCH



29th July 2021 Exide Industries–BUY

Investment Thesis

Recently, the stock price of Exide Industries Ltd.(Exide Industries) corrected by ~16% from 52-week high of Rs.219.30despitethe company reported good set of numbers in the recent quarters.

Exide Industries is market leader in battery manufacturing in India, catering to automobiles and industrial segments. It is present in the OEM as well as replacement and export segments. It is the market leader in the organized lead acid battery segment, commanding a lion market share in the domestic market. In organized OEM segment, its overall market share in 3 and 4 Wheelers is ~60% while in 2 Wheelers, it is ~65%. In the organized replacement market side, its market share in 2 and Wheelers are ~50% and 58%, respectively. Exide Industries has a huge distribution network with a strong brand image in India. During the country-wide lockdown post Covid-19, Exide Industries'offtake across product segments impacted, however, it registered healthy performance from Q2FY21 onward. We expect the replacement demand to recover faster for Exide Industries while OEM segment may recover gradually.

India is one of the fastest growing economy and sold ~2.5-3.0mn vehicles every year over the last five years. This provides a large and growing aftermarket opportunity for batteries company like Exide Industries. Automotive replacement demand forms more than 35% of revenues and is expected to recover sharply post lockdown. Automotive battery is used for SLI (starting, lighting and ignition) requirement, which are key functions for running the vehicle and demand in the aftermarket segment tends to remain steady during challenging times. Further, post GST, organized players like Exide Industries are gaining market share from unorganized players. Moreover, stricter environmental norms relating to scrapping of old batteries would lead to market share gains for organized players.

Financials

• During the past 5 years, revenue of Exide Industriesgrew at a CAGR of 9.9% while PAT grew at a CAGR of 3.0% in the same period.

-				-	
Consol. (Rs.Mn.)	FY19	FY20	FY21	FY22E	FY23E
Revenue	147,209	144,710	152,969	180,503	207,579
EBITDA	15,297	14,215	15,804	18,570	21,355
% growth	11.1	-7.1	11.2	17.5	15.0
PAT	8,456	7,768	8,099	9,314	10,711
EPS (INR)	9.9	9.1	9.5	11.0	12.6
P/E (x)	18.5	20.1	19.3	16.8	14.6
RoE (%)	13.8%	12.0%	11.1%	11.7%	12.2%

Exide Industries has reported 31.4% YoY growth in revenue to Rs.45,755mn in Q4FY21 mainly due to primarily due to lower base and strong growth from the Aftermarket & UPS segment.

: Rs.176.0
: Rs.221.0
: 20%+
: Rs.153.0 (Closing basis)

Stock Data				
Market Cap (Rs. Mn)	1,56,270			
Market Cap (\$ Mn)	2,134.5			
Shares O/S (in Mn)	850.0			
Avg. Volume (3 month)	38,42,000			
52-Week Range (Rs.)	219.30/ 145.00			

Shareholding Patt	ern
Promoters	45.99%
FIIs	11.95%
Institutions	24.56%
Others (incl. body corporate)	17.50%

Performance (%)	1M	6M	1Yr
Absolute	1.2%	7.1%	20.5%
BSE Auto	-0.5%	16.8%	67.5%

Key Rati	.05
Div Yield	1.1%
TTM PE	19.3x
ROE	11.1%
TTM EPS (Rs.)	9.5/-

- Exide Industries' EBITDA grew by 52.2% YoY in Q4FY21 to Rs.5,481mn mainly due to higher revenue growth and stringent cost control measure taken despite higher raw material cost in the quarter. As a result, EBITDA margin also improved by 165bps YoY to 12.0% in Q4FY21.
- Exide Industries' PAT grew by 29.5% YoY to Rs.3,219mn due to higher revenue and better operating performance in the quarter.

Key Business Highlights

- Exide Industries is largest storage battery company in India with the widest range of both conventional flooded as well as latest Valve Regulated Lead Acid (VRLA)batteries.
- Exide Industries designs, manufactures, markets and sells widest range of lead acid storage batteries. With constant emphasis on innovation & extensive distribution network, it has emerged as leading lead-acid storage batteries company for automotive and industrial segments.
- Exide Industries manufactures batteries for automotive, power, renewable energy, telecom, infrastructure projects, railways, mining and defence sectors. It derives ~52% of its revenues from automotive segment while ~48% revenues from industrial battery segment.

Valuation

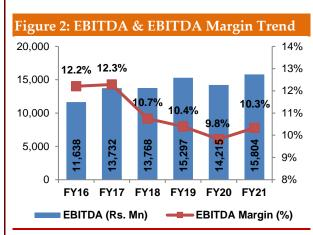
- Exide Industries is the largest battery manufacturer in the lead acid battery markets, commanding market share of about 50% in the organized market. It has a strong brand equity and extensive distribution network with 150+ warehouses and 48,000 direct and indirect dealers. It has done large capex in FY18-19 for Haldia unit in West Bengal, which has made Exide Industries as one of the largest integrated and self-sufficient battery-making centres in South East Asia, focusing on recycled lead to finished battery. During the last five years, it has spent significant amount of Rs.27,000mn in capex, which helped it to enhance manufacturing capacity and upgrade technology, improving performance of automotive batteries and other energy storage applications. In India, we believe EV adoption is likely to be quite slow and we do not see any significant risk to lead acid battery manufacturers like Exide Industries for the next 3-4 years.
- Lead and lead alloys are key raw material for the battery players and its prices are on a declining trend due to weak global demand on account of Covid-19. Prices of lead which forms large part of the raw materials for battery players had declined in the first quarter however it has increased marginal from Q2FY21. The share of high margin automotive replacement business is expected to go up given the faster recovery anticipated which will help in better margins. Exide Industries is also focusing on technological upgradation with help of the latest technology and targeting to reduce the power consumption and overall manufacturing time for battery production.
- With market leader in lead acid battery segment, huge distribution network with a strong brand image, large and growing aftermarket opportunity for batteries company, organized players are gaining market share from unorganized players and huge capex to enhance manufacturing capacity, we value Exide Industries at 17.5x FY23E EPS of Rs.12.60 to arrive at target price of Rs.221.00, an upside of ~20%.

Risk & Concern

- Any prolonged slowdown in automotive volumes on account of Covid-19 or any other reasons in future may adversely impact Exide Industries' overall performance.
- Any surge in lead prices or Exide Industries'inability to pass-on may adversely impact its margin as lead is one of the key raw materials.
- With increase in competition, if Exide Industries is unable to retain market share in replacement market, it may impact future growth.

Graphs & Charts





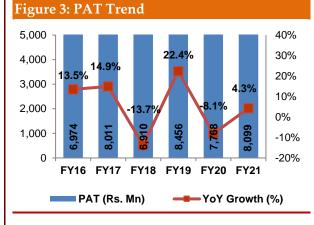
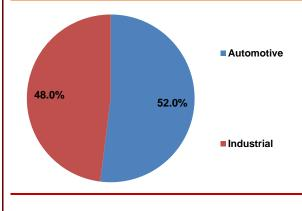


Figure 4:Segment-wise Revenue (FY21)



Name Jitendra Upadhyay Designation Research Analyst

Disclosure:

Bonanza Portfolio Ltd here by declares that views expressed in this report accurately reflect view point with subject to companies/securities. Bonanza Portfolio Ltd is responsible for the preparation of this research report and has taken reasonable care to achieve and maintain independence and objectivity in making any recommendations. Bonanza Portfolio Ltd or its associates or Analyst or his relatives may or may not hold beneficial ownership of 1% or more in the subject company at the end of the month immediately preceding the date of publication of this research report. Bonanza Portfolio Ltd operates under the regulation of SEBI ReanNo.INM000012306

Disclaimer:

This research report has been published by Bonanza portfolio Ltd and is meant solely for use by the recipient and is not for circulation. This document is for information purposes only and information / opinions / views are not meant to serve as a professional investment guide for the readers. Reasonable care has been taken to ensure that information given at the time believed to be fair and correct and opinions based thereupon are reasonable, due to the nature of research it cannot be warranted or represented that it is accurate or complete and it should not be relied upon as such. If this report is inadvertently send or has reached to any individual, same may be ignored and brought to the attention of the sender. Preparation of this research report does not constitute a personal recommendation or take into account the particular investment objectives, financial situations, or needs of individual clients. Past performance is not a guide for future performance. This Report has been prepared on the basis of publicly available information, internally developed data and other sources believed by Bonanza portfolio Ltd to be reliable. This report should not be taken as the only base for any market transaction; however this data is representation of one of the support document among other market risk criterion. The market participant can have an idea of risk involved to use this information as the only source for any market related activity. The distribution of this report in definite jurisdictions may be restricted by law, and persons in whose custody this report comes, should observe, any such restrictions. The revelation of interest statements integrated in this analysis are provided exclusively to improve & enhance the transparency and should not be treated as endorsement of the views expressed in the analysis. The price and value of the investments referred to in this report and the income from them may go down as well as up. Bonanza portfolio Ltd or its directors, employees, affiliates or representatives do not assume any responsibility for, or warrant the accuracy, completeness, adequacy and reliability of such information / opinions / views. While due care has been taken to ensure that the disclosures and opinions given are fair and reasonable, none of the directors, employees, affiliates or representatives of Bonanza portfolio Ltd shall be liable. Research report may differ between Bonanza portfolio Ltd RAs and other companies on account of differences in, personal judgment and difference in time horizons for which recommendations are made. Research entity has not been engaged in market making activity for the subject company. Research analyst has not served as an officer, director or employee of the subject company. Research analyst have not received any compensation/benefits from the subject company or third party in connection with the research report

Bonanza Portfolio Ltd. Bonanza House, Plot No. M-2, Cama Industrial Estate. Walbhat Road, Goregaon (E), Mumbai – 400063 Web site: https://www.bonanzaonline.com SEBI Regn. No.: INZ000212137 BSE CM: INB 011110237 | BSE F&O: INF 011110237 | MSEI: INE 260637836 | CDSL: a) 120 33500 | NSDL: a) IN 301477 | b) IN 301688 (Delhi) | PMS: INP 000000985 | AMFI: ARN -0186

