BONANZA WEALTH MANAGEMENT RESEARCH



30th july 2021

Intellect Design –BUY

CMP : Rs.735.0 Target Price : Rs.924.0 Upside : 26%+

Stop Loss : Rs.668.0 (Closing basis)

Investment Thesis

Recently, the stock price of Intellect Design ArenaLtd.(Intellect Design) corrected by ~9% from 52-week high of Rs.848.50 despite reporting good set of numbers by the company in the recent quarters.

Intellect Design has emerged as one of the global leaders in financial technology pertaining to its wide spectrum of products for banking, financial services and insurance. Intellect Design has made a significant investment of Rs.8,000mn since 2014 in R&D and created a portfolio of ~12 products across its four lines of business units. This effort has de-risk Intellect Design's portfolio, enhance chance of winning more deals and increasing deal sizes. We believe, Intellect Design's Global Transaction Banking (iGTB) and Global Consumer Banking (iGCB) business, which contribute ~70% of revenue, will boost its annuity revenue and profitability as it has reduced the implementation timeframe. Its profitability remained volatile despite a revenue CAGR of 14% over FY14-20, there is a strong improvement in profitability and operating cash flow over the last few years. We believe, increasing annuity revenue and profitability will improve Intellect Design's operating cash flow at a healthy rate by FY23E. Intellect Design are winning healthy deals over the past few quarters and especially, high value deals in corporate & retail banking. It has won four large deals in the last quarter as well. Intellect Design is improving its focus in Europe (especially Germany) and to cater to European & US demand, Intellect Design has also hired sales leadership in these regions as well as investing in cloud to drive growth. This along with focus on improving quality of revenues (licence + AMC + Cloud form over 50% in FY21), huge addressable fintech market, strong deal pipeline of Rs.41,770mn and monetisation of ISEEC has made Intellect Design is expected to achieve high double-digit revenue CAGR over the next five years.

Financials

• During the past 5 years, revenue of Intellect Design grew at a CAGR of 13.1% while PAT grew from loss to profit of Rs.2,628mn in same period.

Consol. (Rs.Mn.)	FY19	FY20	FY21	FY22E	FY23E
Revenue	14,496	13,469	14,975	17,670	20,321
EBITDA	1,948	1,019	3,675	4,318	4,966
% growth	91.4	-47.7	260.5	17.5	15.0
PAT	1,313	160	2,628	3,017	3,460
EPS (INR)	10.0	1.2	19.8	22.7	26.0
P/E (x)	77.3	637.2	39.0	33.9	29.6
RoE (%)	12.9%	1.5%	18.9%	19.8%	20.7%

• Intellect Design reported 4.5% QoQ growth in dollar revenue in Q4FY21 to US\$54.1mn while rupee revenue grew by 3.2% QoQ to Rs.3,976mn led by 54.2% and 1.0% QoQ growth in cloud and AMC revenues.

Stock Data		
Market Cap (Rs. Mn)	1,02,645	
Market Cap (\$ Mn)	1,415.8	
Shares O/S (in Mn)	133.0	
Avg. Volume (3 month)	9,65,000	
52-Week Range (Rs.)	848.50/65.10	

Shareholding Pattern	
Promoters	31.23%
FIIs	27.21%
Institutions	3.00%
Others (incl. body corporate)	38.56%

Performance (%)	1M	6M	1Yr
Absolute	9.8%	181.8%	1,027.0%
BSE IT	4.7%	28.0%	95.8%

Key Ratios			
Div Yield	0.0%		
TTM PE	39.0x		
ROE	18.9%		
TTM EPS (Rs.)	19.8/-		

- Intellect Design's EBITDA grew by 4.0% QoQ in Q4FY21 to Rs.999mn. However, EBITDA margin declined by 4bps QoQ to 25.1% in Q4FY21 mainly led by higher other expenses.
- Intellect Design's PAT was marginally grew by 0.3% QoQ to Rs.8.6mn due to lower other income.

Key Business Highlights

- Intellect Design, de-merged entity from Polaris Consulting Services in 2014, is a digital financial technology products company addressing the business needs of the banking and financial services domains.
- Intellect Design caters to the three main verticals in the banking industry, viz, retail banking, corporate banking, and treasury & capital markets and insurance industry.
- Intellect Design has four business units that are aligned with verticals such as Global Consumer Banking (iGCB), Global Transaction Banking (iGTB), Risk, Markets and Treasury (iRTM) and Insurance (iSEEC).

Valuation

- Financial services industry is on the verge of adopting digitization, new-age technologies and products as these firms have sharpened their focus on proving a seamless, real-time and personalized banking experience to their customers. Global financial technology market is expected to register a 22% CAGR over 2020-2025, reaching a market value of \$305.0bn by 2025. Growth of the fintech industry is expected to outpace revenue growth expectations of the overall financial sector. Intellect Design is well-placed to capture the opportunities from rising spends on digital technologies by financial institutions, increasing demand for third-party banking software products and higher addressable markets.
- Intellect Design has been focusing on increasing the license component in the total deal TCV as higher license revenue will lead to higher AMC revenue. This, in turn, will improve overall lifecycle revenue from the engagement. The company's annuity revenue (AMC+ SaaS) contributes around 30% of total revenue and is expected to post a 20% CAGR over FY20-22E. Improving contribution of annuity revenue is expected to help Intellect Design to drive its profitability and cash flow generation as well going ahead.
- Intellect Design's management believes that its EBITDA margin will
 continue to improve led by higher revenue contribution from highmargin iGTB business, increasing contribution from annuity revenue
 and lower R&D expenses as key products have reached their
 maturity phase and rationalization of S&G expenses. It has set a
 target for its EBITDA margin to reach 30% over the next four quarters.
- With one of the global leaders in financial technology pertaining to its wide spectrum of products, winning healthy deals over the past few quarters, improving its focus in Europe (especially Germany), global financial technology market is expected to register a 22% CAGR and focusing on increasing the license component in the total deal TCV, we value Intellect Design at 35.5x FY23E EPS of Rs.26.00 to arrive at target price of Rs.924.00, an upside of ~20%.

Risk & Concern

- Any slower adoption of its products by its customers may have negative impact for the future growth of Intellect Design.
- Introduction of superior products by peers or technology disruptions is always a threat for any IT Service company like Intellect Design as it may impact future growth prospects of the company.
- Any higher DSO days may impact working capital of Intellect Design negatively.





Figure 2: EBITDA & EBITDA Margin Trend

■ Net Sales (Rs. Mn) ——YoY Growth (%)

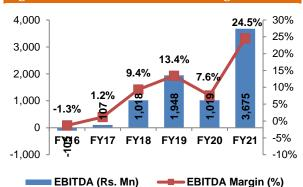


Figure 3: PAT Trend

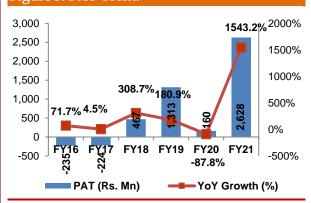
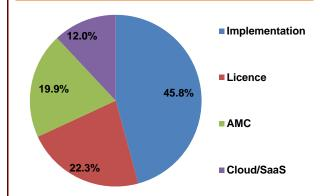


Figure 4:Service-Line-wise Revenue (FY21)



Name Jitendra Upadhyay Designation Research Analyst

Disclosure:

Bonanza Portfolio Ltd here by declares that views expressed in this report accurately reflect view point with subject to companies/securities. Bonanza Portfolio Ltd is responsible for the preparation of this research report and has taken reasonable care to achieve and maintain independence and objectivity in making any recommendations. Bonanza Portfolio Ltd or its associates or Analyst or his relatives may or may not hold beneficial ownership of 1% or more in the subject company at the end of the month immediately preceding the date of publication of this research report.

Bonanza Portfolio Ltd operates under the regulation of SEBI RegnNo.INM000012306

Disclaimer:

This research report has been published by Bonanza portfolio Ltd and is meant solely for use by the recipient and is not for circulation. This document is for information purposes only and information / opinions / views are not meant to serve as a professional investment guide for the readers. Reasonable care has been taken to ensure that information given at the time believed to be fair and correct and opinions based thereupon are reasonable, due to the nature of research it cannot be warranted or represented that it is accurate or complete and it should not be relied upon as such. If this report is inadvertently send or has reached to any individual, same may be ignored and brought to the attention of the sender. Preparation of this research report does not constitute a personal recommendation or take into account the particular investment objectives, financial situations, or needs of individual clients. Past performance is not a guide for future performance. This Report has been prepared on the basis of publicly available information, internally developed data and other sources believed by Bonanza portfolio Ltd to be reliable. This report should not be taken as the only base for any market transaction; however this data is representation of one of the support document among other market risk criterion. The market participant can have an idea of risk involved to use this information as the only source for any market related activity. The distribution of this report in definite jurisdictions may be restricted by law, and persons in whose custody this report comes, should observe, any such restrictions. The revelation of interest statements integrated in this analysis are provided exclusively to improve & enhance the transparency and should not be treated as endorsement of the views expressed in the analysis. The price and value of the investments referred to in this report and the income from them may go down as well as up. Bonanza portfolio Ltd or its directors, employees, affiliates or representatives do not assume any responsibility for, or warrant the accuracy, completeness, adequacy and reliability of such information / opinions / views. While due care has been taken to ensure that the disclosures and opinions given are fair and reasonable, none of the directors, employees, affiliates or representatives of Bonanza portfolio Ltd shall be liable. Research report may differ between Bonanza portfolio Ltd RAs and other companies on account of differences in, personal judgment and difference in time horizons for which recommendations are made. Research entity has not been engaged in market making activity for the subject company. Research analyst has not served as an officer, director or employee of the subject company. Research analyst have not received any compensation/benefits from the subject company or third party in connection with the research report

Bonanza Portfolio Ltd. Bonanza House, Plot No. M-2, Cama Industrial Estate. Walbhat Road, Goregaon (E), Mumbai – 400063 Web site: https://www.bonanzaonline.com

SEBI Rean. No.: INZ000212137

BSE CM: INB 011110237 | BSE F&O: INF 011110237 | MSEI: INE 260637836

| CDSL: a) 120 33500 | NSDL: a) IN 301477 | b) IN 301688 (Delhi) | PMS: INP 000000985 | AMFI: ARN -0186

