Morning Note



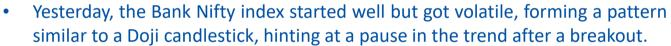
NETVEMIN, 10, ROCCES 04891839 H49590.35 (485982.5 C48700.55 +14885 (e.2705)

BBA Cress (50, 200) 4997.95 4558.84

Image: Cress (50, 200) 4997.95 4558.94

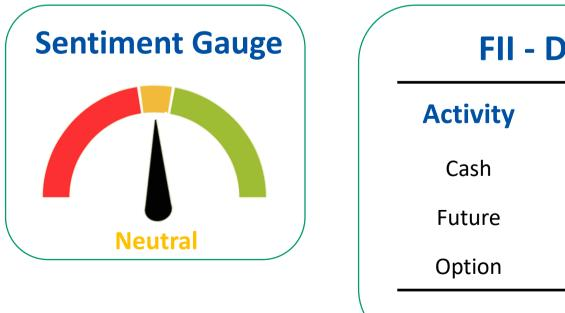
Image: Cress (50, 200) 4997.95 4558.94<

- Nifty open gap up and was able to make a new high but was not able to sustain on higher level pushing the price near low.
- Nifty is ridding its 3rd wave 3rd wave which potential move is expected up to 22800 if extended towards 23300 levels.
- On the opposite side Nifty closing below 22550 would lead to long unwinding.



- However, it managed to close above the important level of 48500 and stayed above resistance levels, showing investors are generally positive.
- Additionally, the RSI, a momentum indicator, indicates a favorable trend.







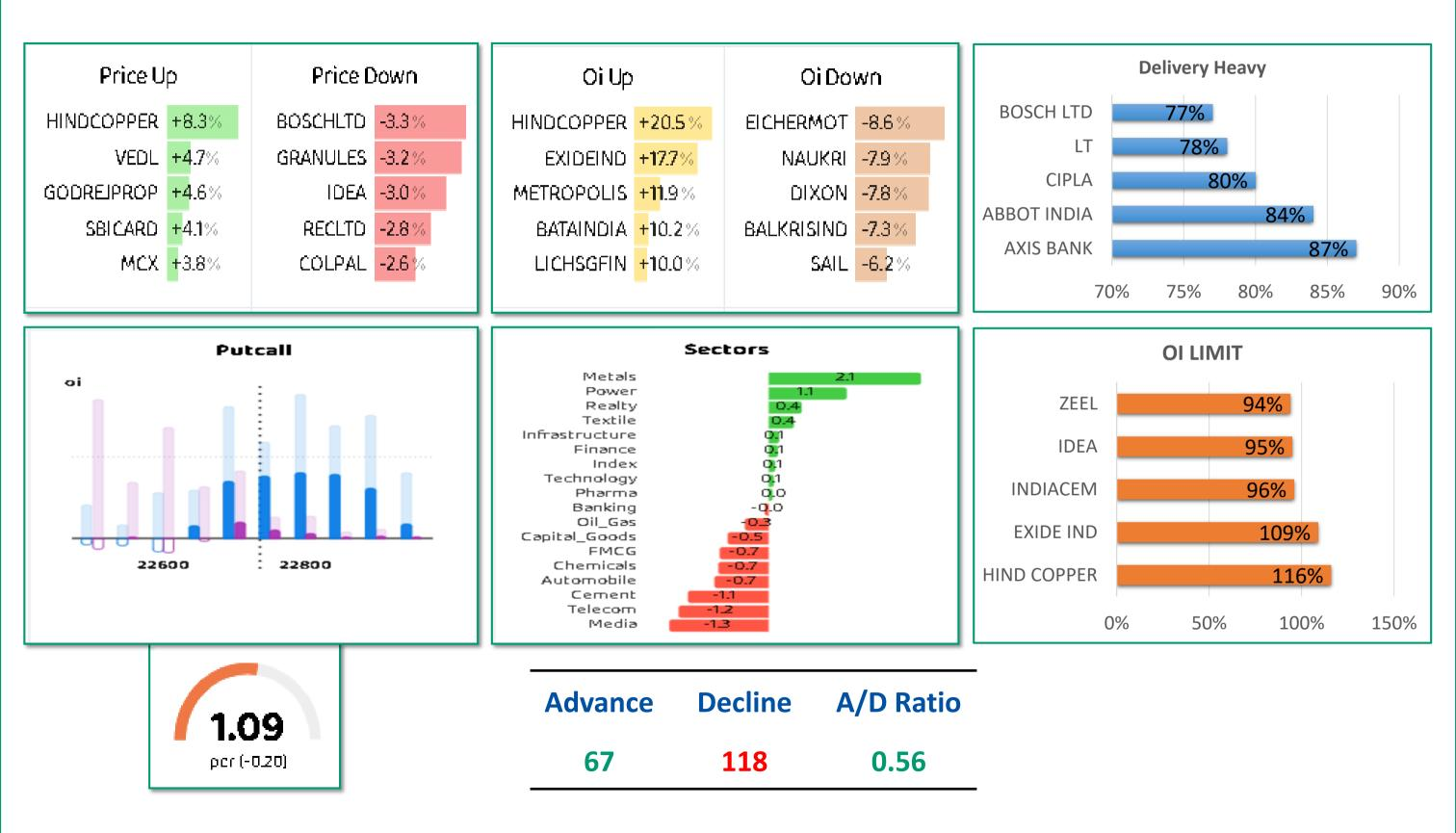
52000.00		
50000.00	LTP	48730.55
48730.55 48000.00		40750.55
45000.00		
44000.00	R1	48900
42500.00		
41300.00		
40100.00	R2	49350
38100.00		13030
37100.00		
	S1	48500
	51	40500
40.0000	S2	48250
20.0000 A	32	40200

it got volatile, forming a pattern in the trend after a breakout. ortant level of 48500 and stayed generally positive.

OII Activities:					
FII (Cr)	DII (Cr)				
-593.20	2257.18				
2484.56	-				
25598.24	-				

Morning Note

10th April 24





Morning Note

Economic Calendar

18:00:00	USD - CPI (YoY) (Mar)	3.4%	
18:00:00	USD - Core CPI (MoM) (Mar)	0.3%	
18:15:00	USD - FOMC Member Bowman Speaks		
20:00:00	USD - Crude Oil Inventories	2.415M	
22:15:00	USD - Fed Goolsbee Speaks		
22:15:00	USD - FOMC Member Barkin Speaks		
23:30:00	USD - Federal Budget Balance (Mar)	-191.2B	-
23:30:00	USD- FOMC Meeting Minutes		



3.2%

0.4%

3.210M

-296.0B

Morning Note

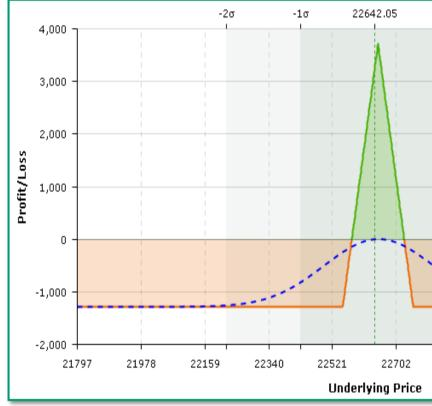
Call of the day (Option)



Call of the day (Cash)

BUY: Apollo Hospital Above : 6510 SL :6450 TP : 6620

Rational: Price is able to close above 6 week close indicating buyers activity where else the price are able to break its range move, forward looking for an upward direction.



17

Range Bound

Nifty (10th APRIL 2024) (LOT SIZE 15) SELL 1* 22650 CE, BUY 1* 22750 CE, Sell 1* 22650 PE & Buy 1* 22550 PE **CREDIT** : 74.3 Expiry Range: 225730-22730 APPROX RISK : 1285 **APPROX REWARD : 3715**



+1σ	+2σ			٦
·				
225				
22883	23064	23245	23426	

Morning Note

Nifty 50 Snapshot							
Script	LTP	CHNG	%CHNG	R1	R2	S1	S2
NIFTY 50	22,642.75	-23.55	-0.1	22,758	22,873	22,527	22,412
APOLLOHOSP	6,505.10	197.35	3.13	6,665	6,826	6,345	6,185
HINDALCO	588.6	11.8	2.05	603	618	574	559
ICICIBANK	1,107.70	20.55	1.89	1,128	1,147	1,088	1,068
INFY	1,497.25	20.55	1.39	1,521	1,544	1,474	1,450
BAJAJFINSV	1,708.00	18.85	1.12	1,727	1,746	1,689	1,670
EICHERMOT	4,251.00	45.25	1.08	4,337	4,424	4,165	4,078
GRASIM	2,300.00	19.2	0.84	2,322	2,345	2,278	2,255
TATASTEEL	166.05	0.85	0.51	169	173	163	159
M&M	2,087.00	8.9	0.43	2,107	2,128	2,067	2,046
AXISBANK	1,079.95	3.9	0.36	1,094	1,109	1,066	1,051
NESTLEIND	2,506.80	8.75	0.35	2,524	2,542	2,489	2,472
ADANIPORTS	1,353.00	4.35	0.32	1,366	1,378	1,340	1,328
HCLTECH	1,543.00	2.95	0.19	1,561	1,579	1,525	1,507
BAJFINANCE	7,189.00	10.45	0.15	7,263	7,338	7,115	7,040
SUNPHARMA	1,600.50	0.8	0.05	1,611	1,621	1,590	1,580
MARUTI	12,868.25	3.15	0.02	12,995	13,122	12,741	12,614
BHARTIARTL	1,204.60	-0.1	-0.01	1,217	1,229	1,192	1,180
DIVISLAB	3,795.65	-0.35	-0.01	3,827	3,858	3,764	3,733
LTIM	4,893.00	-4.4	-0.09	4,955	5,018	4,831	4,768
HDFCLIFE	633.9	-0.7	-0.11	639	644	629	624
HINDUNILVR	2,266.15	-2.8	-0.12	2,278	2,291	2,254	2,241
NTPC	363	-0.5	-0.14	367	371	359	355
HDFCBANK	1,544.40	-2.2	-0.14	1,555	1,566	1,534	1,523
DRREDDY	6,163.00	-11.55	-0.19	6,212	6,261	6,114	6,065



Morning Note

Script	LTP	CHNG	%CHNG	R1	R2	S1	S2
KOTAKBANK	1,785.00	-3.4	-0.19	1,797	1,808	1,773	1,762
POWERGRID	281	-0.75	-0.27	283	285	279	277
JSWSTEEL	873	-3.45	-0.39	886	900	860	846
SBIN	765.05	-3.25	-0.42	772	779	758	751
BAJAJ-AUTO	8,990.00	-40.5	-0.45	9,118	9,245	8,862	8,735
ONGC	269.15	-1.25	-0.46	272	275	266	263
TATAMOTORS	1,008.00	-5.2	-0.51	1,024	1,039	992	977
ITC	426.6	-2.5	-0.58	430	434	423	419
TCS	3,948.75	-23.8	-0.6	4,005	4,062	3,892	3,836
ADANIENT	3,202.60	-21.95	-0.68	3,246	3,290	3,159	3,116
BRITANNIA	4,793.00	-33.8	-0.7	4,840	4,887	4,746	4,699
LT	3,781.00	-26.85	-0.71	3,816	3,851	3,746	3,711
WIPRO	476.2	-3.7	-0.77	483	490	469	463
TECHM	1,254.90	-10.25	-0.81	1,278	1,302	1,231	1,208
CIPLA	1,449.00	-13.45	-0.92	1,464	1,480	1,434	1,418
SBILIFE	1,504.70	-14.1	-0.93	1,521	1,538	1,488	1,472
ULTRACEMCO	9,770.00	-93.75	-0.95	9,916	10,061	9,624	9,479
SHRIRAMFIN	2,543.05	-26.15	-1.02	2,597	2,651	2,489	2,436
TATACONSUM	1,125.60	-11.75	-1.03	1,140	1,154	1,112	1,098
INDUSINDBK	1,551.70	-16.65	-1.06	1,576	1,600	1,527	1,503
BPCL	585.4	-6.55	-1.11	595	605	576	566
ASIANPAINT	2,857.00	-35	-1.21	2,902	2,947	2,812	2,767
RELIANCE	2,931.90	-40.05	-1.35	2,971	3,010	2,893	2,854
COALINDIA	440.6	-6.8	-1.52	449	458	432	423
HEROMOTOCO	4,522.00	-73.1	-1.59	4,627	4,731	4,417	4,313
TITAN	3,682.30	-66.6	-1.78	3,751	3,819	3,614	3,546



Kunal N Kamble Sr.Technical Research Analyst

Disclosure:

Bonanza Portfolio Ltd here by declares that views expressed in this report accurately reflect view point with subject to companies/securities. Bonanza Portfolio Ltd is responsible for the preparation of this research report and has taken reasonable care to achieve and maintain independence and objectivity in making any recommendations. Bonanza Portfolio Ltd or its associates or Analyst or his relatives may or may not hold beneficial ownership of 1% or more in the subject company at the end of the month immediately preceding the date of publication of this research report.

Bonanza Portfolio Ltd operates under the regulation of SEBI RegnNo.INH100001666

Disclaimer:

This research report has been published by Bonanza portfolio Ltd and is meant solely for use by the recipient and is not for circulation. This document is for information purposes only and information / opinions/ views are not meant to serve as a professional investment guide for the readers. Reasonable care has been taken to ensure that information given at the time believed to be fair and correct and opinions based thereupon are reasonable, due to the nature of research it cannot be warranted or represented that it is accurate or complete and it should not be relied upon as such. If this report is inadvertently send or has reached to any individual, same may be ignored and brought to the attention of the sender. Preparation of this research report does not constitute a personal recommendation or take into account the particular investment objectives, financials situations, and or needs of individual clients. Past performance is not a guide for future performance. This Report has been prepared on the basis of publicly available information, internally developed data and other sources believed by Bonanza portfolio Ltd to be reliable. This report should not be taken as the only base for any market transaction; however this data is representation of one of the support document among other market risk criterion. The market participant can have an idea of risk involved to use this information as the only source for any market related activity. The distribution of this report in definite jurisdictions may be restricted by law, and persons in whose custody this report comes, should observe, any such restrictions. The revelation of interest statements integrated in this analysis are provided exclusively to improve & enhance the transparency and should not be treated as endorsement of the views expressed in the analysis. The price and value of the investments referred to in this report and the income from them may go down as well as up. Bonanza portfolio Ltd or its directors, employees, affiliates or representatives do not assume any responsibility for, or war rant the accuracy, completeness, adequacy and reliability of such information / opinions / views. While due care has been taken to ensure that the disclosures and opinions given are fair and reasonable, none of the directors, employees, affiliates or representatives of Bonanza portfolio Ltd shall be liable. Research report may differ between Bonanza portfolio Ltd RAs and other companies on account of differences in, personal judgment and difference in time horizons for which recommendations are made. Research entity has not been engaged in market making activity for the subject company. Research analyst has not served as an officer, director or employee of the subject company. Research analyst have not received any compensation/benefits from the Subject Company or third party in connection with the research report

Bonanza Portfolio Ltd .Bonanza House, PlotNo.M-2, Cama Industrial Estate. Walbhat Road ,Goregaon(E),Mumbai– 400063Website:https://www.bonanzaonline.com

SEBIRegn.No.:INZ000212137

BSECM:INB011110237 | BSEF&O:INF011110237 | MSEI: INE260637836

|CDSL:a)12033500|