# BONANZA WEALTH MANAGEMENT RESEARCH



# 11 August 2022

# Syrma SGS Technology - SUBSCRIBE

#### **Investment Thesis**

Syrma SGS Technology Ltd. (Syrma SGS) is coming out with an initial public offering (IPO) on August 12, 2022. The issue comprises of fresh issue of equity share worth Rs.7,660mn and offer for sale of 3,369,360 equity share. Objective of the issue is to finance the development of an R&D facility and expansion/setting up of manufacturing facilities (Rs. 4,300mn) and working capital requirements (Rs.1,316mn).

Syrma SGS is engineering and design company engaged in electronics manufacturing services (EMS) and one of India's leading exporters of electronics. It provides a high-value integrated design and production solution for internationally recognized OEMs. Syrma SGS is one of the leading EMS with a focus on technology-based solutions and original design manufacturer business. It is more focused towards advancements in product technology, structure and functional design to meet customer requirements and lead the industry in development. Syrma SGS's operates through 11 manufacturing facilities in Himachal Pradesh, Haryana, Uttar Pradesh, Tamil Nadu and Karnataka. Manufacturing facilities in Tamil Nadu are located in SEZs while Haryana facility has been set up under the Electronic Hardware Technology Park scheme, which allow the company to avail tax and other benefits. Syrma SGS Technology is the first in India to manufacture Radio Frequency Identification (RFID) products and continued to lead the industry.

Syrma SGS is focused on technological innovation through its R&D capabilities. It has developed 3 dedicated R&D facilities, 2 of which are located in India in Chennai and Gurgaon respectively and one is located in Stuttgart, Germany, which are equipped with state-of-the-art research and development infrastructure. R&D facilities are supported by a team of 106 full-time employee specifically earmarked for R&D. Syrma SGS' R&D provide its design & engineering services and original design manufacturing services across all the end-use industries primarily in healthcare, industrial and automotive industries.

#### **Financials**

• During the past 3 years, revenue of Syrma SGS grew at a CAGR of 22.2% while PAT grew at a CAGR of 13.4% in same period.

Standal. (Rs.Mn.)	FY20	FY21	FY22	FY23E	FY24E
Revenue	3,971	4,383	6,463	7,432	8,547
EBITDA	699	529	648	745	857
% growth	NA	-24.3	22.4	15.0	15.0
PAT	439	286	306	352	405
EPS (Rs.) #	2.5	1.7	1.8	2.0	2.3
P/E (x) *#	86.4	132.6	123.9	107.8	93.7
RoE (%) #	16.1%	7.0%	5.3%	5.7%	6.1%

<sup>\*</sup> At highest price band # Post listing

IPO Details		
Issue Open Date	12 August 2022	
Issue Close Date	18 August 2022	
Price Band (Rs.)	Rs. 209 - Rs. 220	
Issue Size (Rs Mn)*	Rs. 8,400mn	
Issue Size (Shares)*	38,187,542 Shares	
Market Lot	68 Shares	
Listing Exchanges	BSE and NSE	
Face Value (Rs.)	Rs. 10	

<sup>\*</sup> At highest price band

Key Details			
Fresh Issue	Rs. 7,660mm		
Offer for Sales*	Rs. 741.2mn.		
Issue Type	Book Building		
Book Running Lead Manager	DAM Capital Advisiors, ICICI Securities, IIFL Securities		
Issue structure	QIB – 50%, Retail – 35% Non Institutional – 15%		
Credit of Shares to Demat Account	25 August 2022		
Issue Listing Date	26 August 2022		

<sup>\*</sup> At highest price band

# **Key Business Highlights**

- Syrma SGS is a technology-focused engineering and design company engaged in electronics manufacturing services (EMS), specializing in precision manufacturing for diverse end-use industries, including industrial appliances, automotive, healthcare, consumer products, and IT industries.
- Syrma SGS has developed a diversified product portfolio, which helped to forge strong relationships with major clients. It has established and will continue to focus on strengthening long-standing relationships with well-known customers across the end-use industries it serves.
- Syrma SGS operate through 11 manufacturing facilities spread across five states, Tamil Nadu, Karnataka, Himachal Pradesh, Haryana and Uttar Pradesh. Its manufacturing facilities are equipped with modern and high-speed equipment that can handle surface mount components and through hole components.

#### **Valuation**

- Syrma SGS leverages its strengths such as global sourcing capabilities and long-standing relationship with its vendors to consolidate and bring down the cost of raw materials and components. It has incorporate a concept of co-creation initiative which enables it to design products for customers from the idea / concept phase that it initiate and give its client the preliminary prototypes for testing and trials. Once the design and quality are approved, client help Syrma SGS to seamlessly transition to volume manufacturing at its high-speed fully integrated manufacturing facilities. Syrma SGS has continuously diversified its product portfolio to keep pace with developments in technology. In addition, Syrma SGS' continued focus on technology innovation and design infrastructure has also enabled to undertake services for its customers over time.
- As part of business strategy to expand market share in the EMS sector and to widen geographical footprint in the national market, Syrma SGS has acquired 'SGS Tekniks' in September 2021 and 'Perfect ID' in October 2021. The acquisition of SGS Tekniks provided ample headroom for growth as there was almost no overlap of customers and the geographies being serviced by Syrma SGS and SGS Tekniks. Pursuant to this acquisition, Syrma SGS increased its manufacturing capacities and in-house R&D capabilities as well as expanded its existing supplier network. Acquisition also helped consolidate its component purchases, which account for a majority of its expenditure on raw materials, resulted into improves its procurement costs as well. This acquisition has also opened opportunities for cross selling their RFID and magnetic products to customers of SGS Tekniks.
- With one of India's leading exporters of electronics and provides a
  high-value integrated design and production solution, focused on
  technological innovation through its R&D capabilities, long-standing
  relationship with its vendors and acquisition of SGS Tekniks and
  Perfect ID to expand market share in the EMS sector, we are
  recommending SUBSCRIBE to the IPO of Syrma SGS Technology Ltd.

### **Risk & Concern**

- Syrma SGS doesn't enter into long-term contract with its customers, which expose it to cancel or change of production requirements. Any cancellations or changes may adversely affect future growth.
- Syrma SGS has to stick with industry standards and failing to meet stringent industry standards and strict quality may hurt the company's future growth prospects.
- Syrma SGS generates ~55% of its revenue from export which expose cross-currency fluctuation. Any negative movement of rupee against major currency may negatively impact margins of Syrma SGS.

# **Graphs & Charts**

#### Figure 1: Revenue & Revenue Growth



#### Figure 2: EBITDA & EBITDA Margin Trend

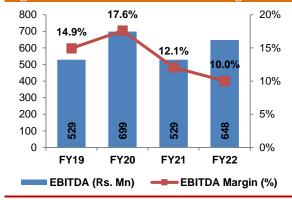


Figure 3: PAT& PAT Margin Trend

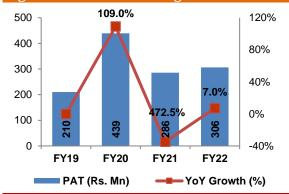
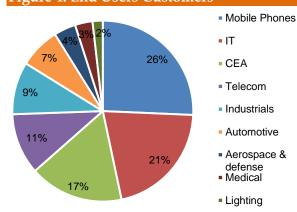


Figure 4: End Users Customers



#### Name Rajesh Sinha

#### Designation Sr. Research Analyst

Disclosure: M/s. Bonanza Portfolio Ltd here by declares that views expressed in this report accurately reflect view point with subject to companies/securities. M/s. Bonanza Portfolio Ltd has taken reasonable care to achieve and maintain independence and objectivity in making any recommendations. The Analysts engaged in preparation of this Report or his/her relative: - (a) do not have any financial interests in the subject company mentioned in this Report; (b) do not own 1% or more of the equity securities of the subject company mentioned in the report as of the last day of the month preceding the publication of the research report; (c) do not have any material conflict of interest at the time of publication of the Report. The Analysts engaged in preparation of this Report:- (a) have not received any compensation from the subject company in the past twelve months; (b) have not managed or co-managed public offering of securities for the subject company in the past twelve months; (c)have not received any compensation for investment banking or merchant banking or brokerage services from the subject company in the past twelve months; (d) have not received any compensation for products or services other than investment banking or merchant banking or brokerage services from the subject company in the past twelve months; (e) has not received any compensation or other benefits from the subject company or third party in connection with the Report; (f) has not served as an officer, director or employee of the subject company; (g) is not engaged in market making activity for the subject company.

M/s. Bonanza Portfolio Ltd is a registered Research Analyst under the regulation of SEBI, the year 2014. The Regn No. INH100001666 and research analyst engaged in preparing reports is qualified as per the regulation's provision.

Disclaimer: This research report has been published by M/s. Bonanza portfolio Ltd and is meant solely for use by the recipient and is not for circulation. This document is for information purposes only and information / opinions / views are not meant to serve as a professional investment guide for the readers. Reasonable care has been taken to ensure that information given at the time believed to be fair and correct and opinions based thereupon are reasonable, due to the nature of research it cannot be warranted or represented that it is accurate or complete and it should not be relied upon as such. If this report is inadvertently send or has reached to any individual, same may be ignored and brought to the attention of the sender. Preparation of this research report does not constitute a personal recommendation or take into account the particular investment objectives, financial situations, or needs of individual clients. Past performance is not a guide for future performance. This Report has been prepared on the basis of publicly available information, internally developed data and other sources believed by Bonanza portfolio Ltd to be reliable. This report should not be taken as the only base for any market transaction; however this data is representation of one of the support document among other market risk criterion. The market participant can have an idea of risk involved to use this information as the only source for any market related activity. The distribution of this report in definite jurisdictions may be restricted by law, and persons in whose custody this report comes, should observe, any such restrictions. The revelation of interest statements integrated in this analysis are provided exclusively to improve & enhance the transparency and should not be treated as endorsement of the views expressed in the analysis. The price and value of the investments referred to in this report and the income from them may go down as well as up. Bonanza portfolio Ltd or its directors, employees, affiliates or representatives do not assume any responsibility for, or warrant the accuracy, completeness, adequacy and reliability of such information / opinions / views. While due care has been taken to ensure that the disclosures and opinions given are fair and reasonable, none of the directors, employees, affiliates or representatives of M/s. Bonanza portfolio Ltd shall be liable. Research report may differ between M/s. Bonanza portfolio Ltd RAs and other companies on account of differences in, personal judgment and difference in time horizons for which recommendations are made. Research entity has not been engaged in market making activity for the subject company. Research analyst has not served as an officer, director or employee of the subject company. Research analyst have not received any compensation/benefits from the Subject Company or third party in connection with the research report.

M/s. Bonanza Portfolio Ltd at Bonanza House, Plot No. M-2, Cama Industrial Estate. Walbhat Road, Goregaon (E), Mumbai – 400063 Web site: https://www.bonanzaonline.com

Research Analyst Regn No. INH100001666

SEBI Regn. No.: INZ000212137

BSE /NSE/MCX : | CASH | DERIVATIVE | CURRENCY DERIVATIVE | COMMODITY SEGMENT |

| CDSL: | 120 33500 | NSDL: | IN 301477 | | PMS: INP 000000985 | AMFI: ARN -0186